County Health **Rankings & Roadmaps** 

# **EXPLORING ASIAN AMERICAN &** NATIVE HAWAIIAN/PACIFIC ISLANDER **IDENTITY AND HEALTH EQUITY**

Part 3 of Advancing Racial Equity Webinar Series July 20, 2021









#### YOUR FACILITATORS TODAY



Ericka Burroughs-Girardi Senior Outreach Specialist CHR&R



Selma Aly **Community Coach MATCH** 



Joanne Lee Collaborative Learning Director Healthy Places by Design



County Health
Rankings & Roadmaps
Building a Culture of Health, County by County

#### **TODAY'S GUESTS**



Simona Kwon, Dr.PH, MPH Director NYU Center for the Study of Asian American Health at NYU Grossman School of Medicine



Nia Aitaoto, PhD, MPH, MS
Associate Professor
University of Utah's College
of Health
Adjunct Associate Professor
John A. Burns School of
Medicine at University of
Hawai'i at Mānoa



3





#### **MEET CHR&R**











5

County Health Rankings & Roadmaps Building a Culture of Health, County by County

#### **MEET MATCH**

- MATCH develops and deploys programs and resources and engages in collaborative partnerships that support strategic community-driven efforts.
- Through a field building approach, we work to evolve practice, focus priorities and shift power to support collective action on root causes of health and equity.
- ► MATCH does this through 3 "hubs":
  - Training
  - Alignment
  - Engaged Research and development







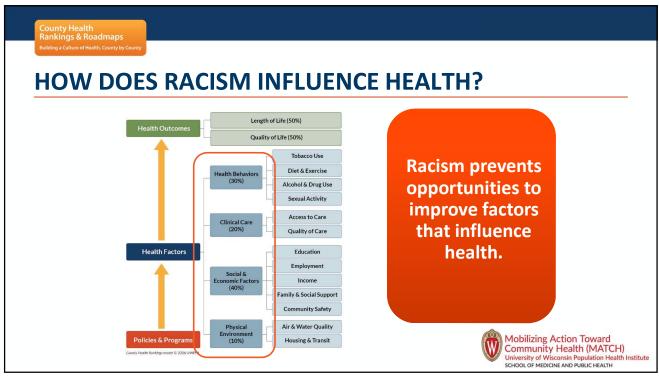
#### **JOIN US FOR MORE DISCUSSION – TODAY!**

- ► When: Immediately following the webinar
- What: Interactive learning experience, opportunity to share ideas and ask questions
- ► **How:** Videoconference and/or phone via Zoom
- ► Why: Deepen the webinar learning, allow further exploration





7



County Health
Rankings & Roadmaps
Building a Culture of Health, County by County

# CULTURAL IDENTITY & HISTORICAL CONTEXT: KEY COMPONENTS OF BUILDING EQUITY

► Cultural Identity: An individual's identity as a member of a group with shared characteristics. They can be chosen or assigned.





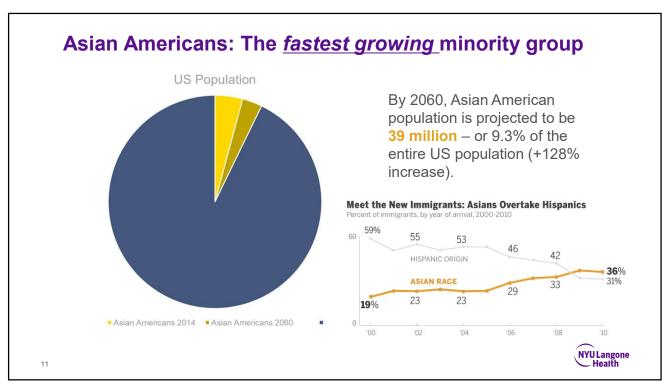




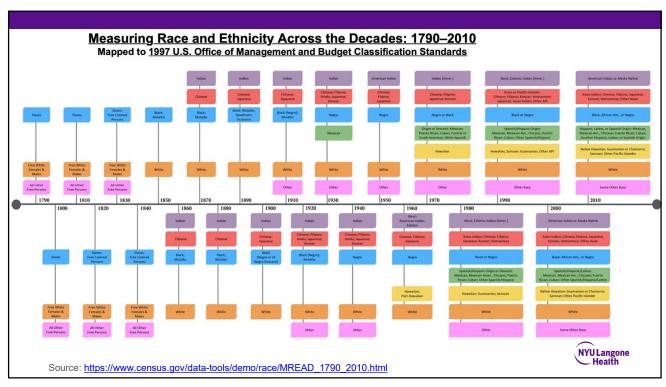


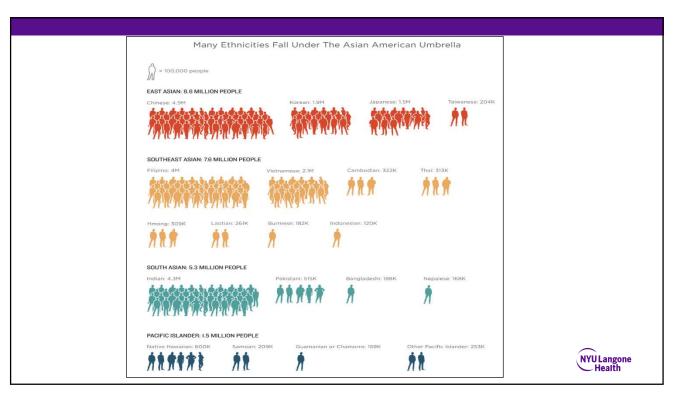
9





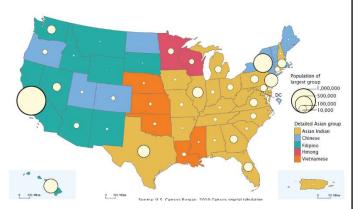






#### **Geographic Distribution**

- More than half (54%) of Asian Americans live in 4 states
  - California, New York, Texas, New Jersey, Washington
- New York City has the largest concentration
  - Most diverse Asian American population
  - Large first- and second generation immigrant





15

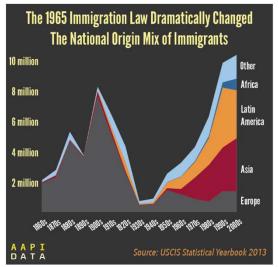
#### **Historical Context**

1882 Chinese Exclusion Act
First time in U.S. history a specific ethnic group was barred from immigration and naturalization



"The [Blacks] must go" and "The Chinese must go." The poor barbarians can't understand our civilized Republican form of government – Sept 13, 1879 https://www.loc.gov/pictures/item/20106443377

#### 1965 Immigration Act Quota for Asian immigrants increased



#### **Model Minority Stereotype**



Aug 31, 1987

#### TIME

Asian Americans Are Still Caught in the Trap of the 'Model Minority' Stereotype. And It Creates Inequality for All

#### BY VIET THANH NGUYEN

UPDATED: JUNE 26, 2020 6:55 PM EDT | ORIGINALLY PUBLISHED: JUNE 25, 2020 6:37 AM EDT

...The basis of anti-Asian racism is that Asians belong in Asia, no matter how many generations we have actually lived in non-Asian countries, or what we might have done to prove our belongings to non-Asian countries if we were not born there...

This is what it means to be a model minority: to be invisible in most circumstances because we are doing what we are supposed to be doing... until we become hypervisible because we are doing what we do too well...

June 25, 2020

NYU Langone Health

17

# Asian Americans as the Perpetual Foreigner: Historical Examples

- U.S. Presidential Executive Order 9066, Feb 19, 1942
  - Led to internment of 110,000 Japanese Americans during World War II



18



#### **RESPONDING TO CORONAVIRUS RACISM**







Photos by Jason Leung on Unsplash

19

## Racial Triangulation of Asian Americans

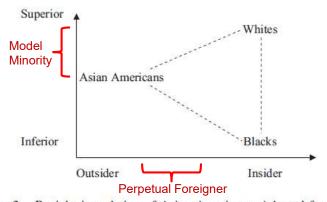



Figure 2. Racial triangulation of Asian Americans. Adapted from "The Racial Triangulation of Asian Americans," by C. J. Kim, 1999, Politics & Society, 27, p. 108. Copyright 1999 by SAGE Publications.

NYU Langone Health

20

#### Heckler Report 1985

"The Asian/Pacific Island minority, in aggregate, is healthier than all racial/ethnic groups in the United States..."



NYU Langone Health

21

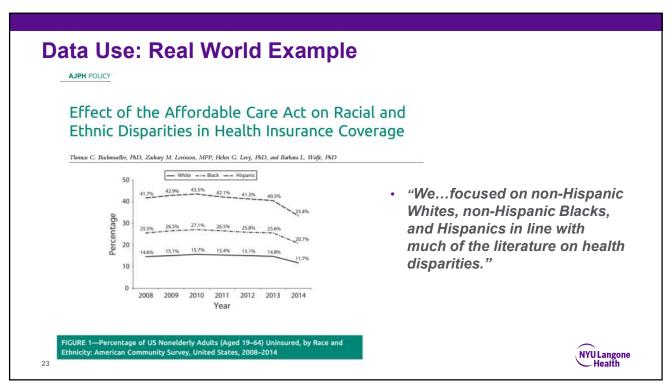
21

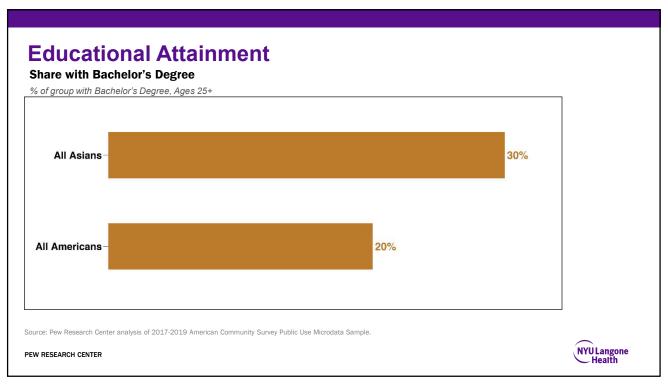
## Research on Asian Americans is Sparse

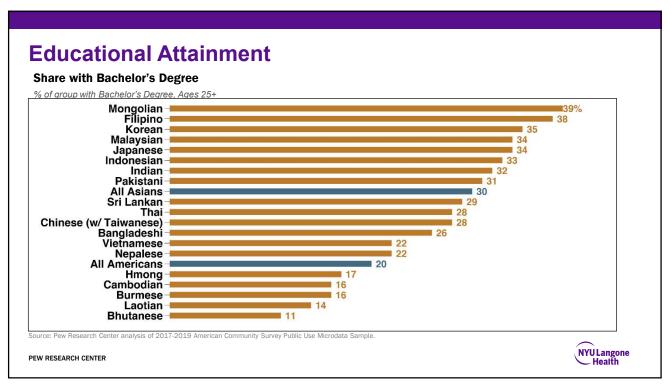
- · Asian Americans are the most understudied U.S. racial/ethnic minority group
  - **0.2%** of federal health grants on Asian Americans, Native Hawaiians & Pacific Islanders (1966-2000)
  - 0.17% of NIH grants on AANHPIs (2000-2018)
    - # of amount of grants have increased since 2000, yet proportion is still the same
- A Medline/Pubmed search of articles from 1966 to 2000 reported
  - **0.01%** of articles included any Asian Americans in the study sample (1966-2000)
- Lack of evidence-based programs, resources and services for Asian American populations
  - 1.4% of NYC social service funding benefited the Asian American community which makes up 15% of the
    population
- Not invited to participate in health disparities conversations

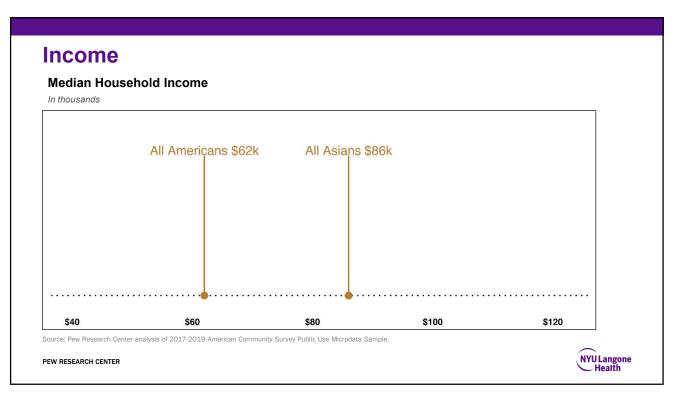
Sources; Islam et al. 2010. Journal of Health Care for the Poor and Underserved; 21:1354-81.; Trinh-Shevrin et al. Asian Americans Communities and Health, Wiley 2009; Doan et al.. JAMA Network Open. 2019;2(7):e197432.

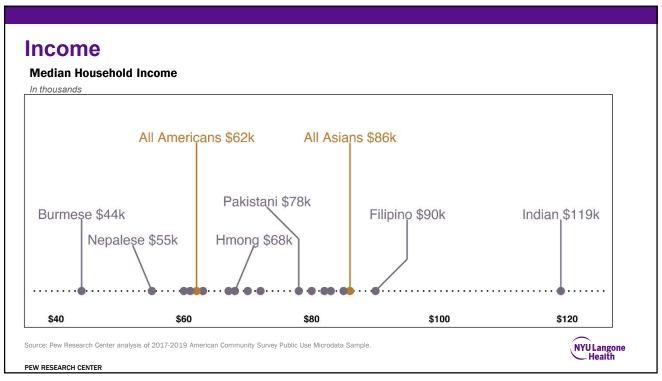


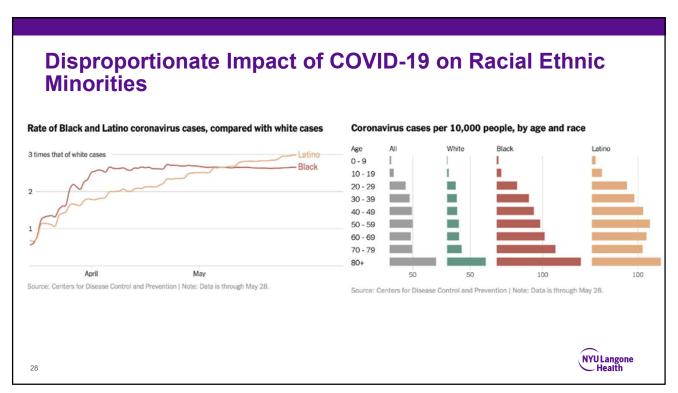


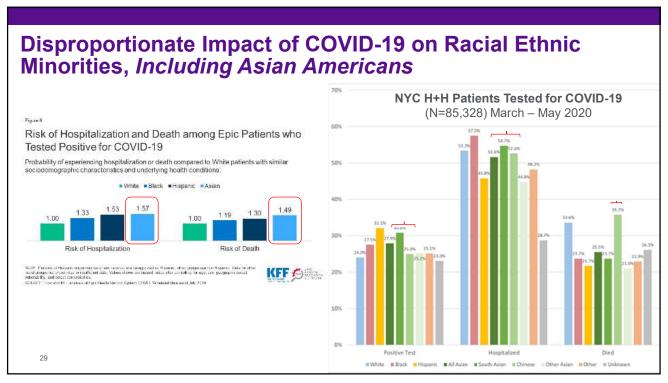


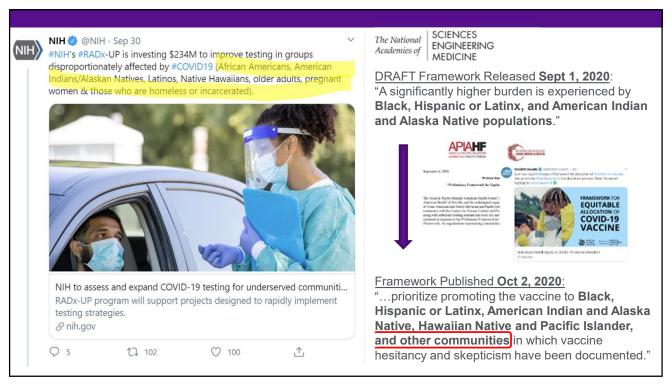


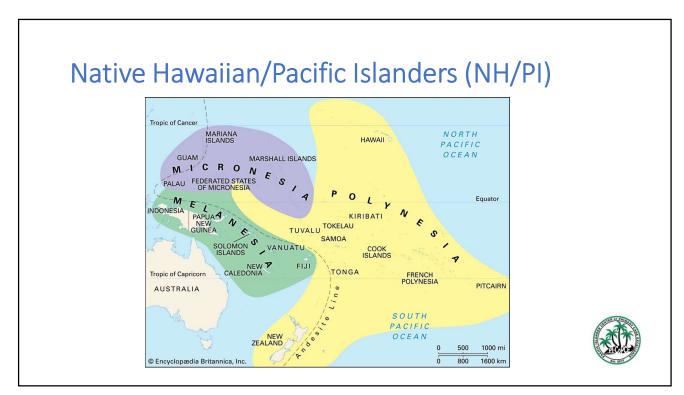


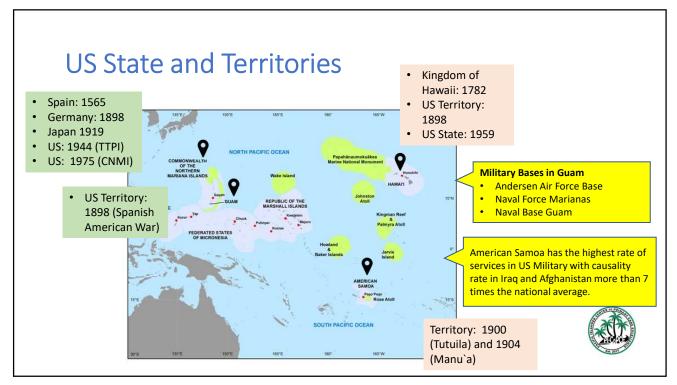




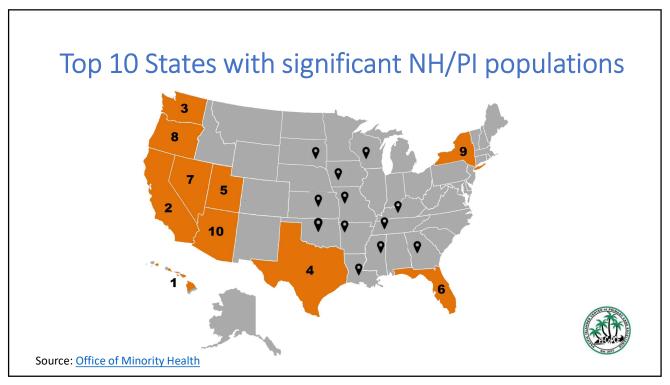


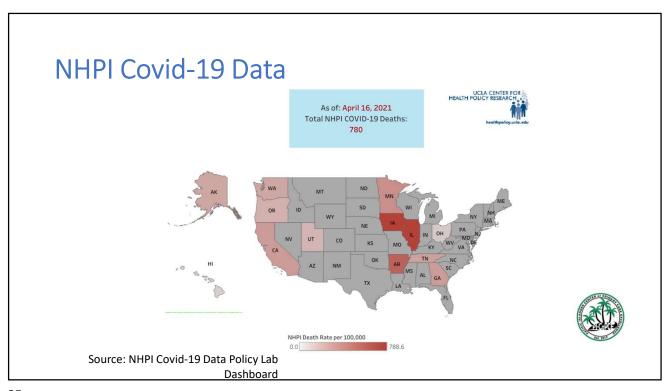


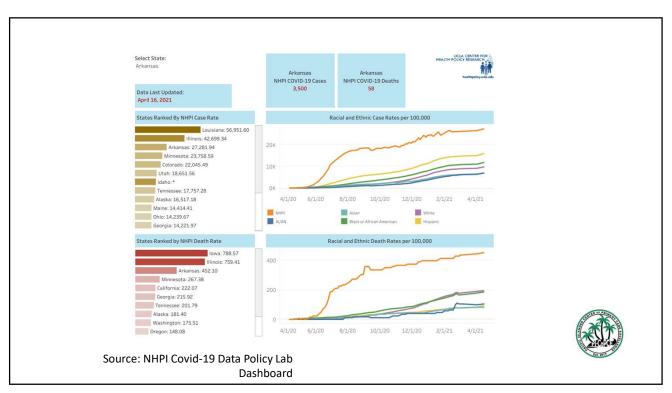




# US Compact of Free Association (COFA) US Navy 1947 Dept of the Interior: 1951 COFA: 1986 (1994 Palau) Between 1946 and 1958, the US detonated 67 nuclear bombs on, in and above the Marshall Islands —exiling hundreds of people from their homes. Military Bases US Navy 1947 Dept of the Interior: 1951 COFA: 1986 (1994 Palau) Between 1946 and 1958, the US detonated 67 nuclear bombs on, in and above the Marshall Islands —exiling hundreds of people from their homes. Military Bases US Army Garrison Kwajalein Atoll (USAKA) in the Republic of the Marshall Islands FSM residents volunteer to serve in the U.S. Armed Forces at approximately double the per capita rate as Americans.







## **Enabling Services and Quality of Care**



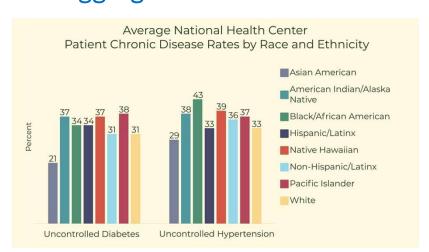
Enabling Services Staff Ratio Compared to Health Centers (HCs) Nationally		
Staff	AANHPI- serving HCs	NHPI- serving HCs
Case Managers	2.7x	3.1x
Community Education Specialists	3.2x	3.6x
Outreach Workers	2.3x	2.8x
Transportation Staff	1.5x	2.3x
Eligibility Assistance Workers	2.9x	3.0x
Interpretation Staff	3.0x	1.7x
Community Health Workers	2.7x	3.3x



Source: Association of Asian Pacific Community Health
Organizations

37

## Data disaggregation



Source: Association of Asian Pacific Community Health Organizations



## Community Involvement: T2D Prevention Program

	All Sites (CONUS)	Notes
# Enrolled	652	Target 500
# Completed	510 (78%)	National avg 31.9%
Avg. Weight Loss %	7.2%	4.2%

Classes completed before September 30, 2020

Source: Pacific Islander Diabetes Prevention Program



39

County Health Rankings & Roadmaps Building a Culture of Health, County by County

#### **POLL**

- My understanding of how stereotypes and past racist policies continue to hurt AA & NH/PIs today has...
  - Significantly improved.
  - Moderately improved.
  - A little improved.
  - Not improved.





## **CHR&R'S EQUITY ACTION LEARNING GUIDES**

#### **Action Learning Guides**

Dig into specific topics with a blend of guidance, tools, and hands-on practice and reflection activities.

Understand and Use Data to Improve Health



- Blend of guidance, tools, and hands-on practice to help you get started and support community change
- Topics include:
  - Promoting health and equity
  - Understanding root causes of inequity and
  - Partnering with residents







WE WANT TO HEAR FROM YOU



43

County Health Rankings & Roadmaps Building a Culture of Health, County by County

#### **JOIN US FOR OUR UPCOMING WEBINAR!**

Community Health Workers'
Role in Advancing Equity
August 24, 2021

Register at countyhealthrankings.org/webinars



Ashley Rodriguez
American Public
Health Association



Jenna Grant Tulsa Health Department







www.countyboolthrankings.org



www.healthyplacesbydesign.org

## **JOIN US FOR MORE DISCUSSION – TODAY!**

- ► When: Immediately following the webinar
- What: Interactive learning experience, opportunity to share ideas and ask questions
- ► **How:** Videoconference and/or phone via Zoom
- ► Why: Deepen the webinar learning, allow further exploration



A Robert Wood Johnson Foundation program

Post-Webinar Discussion Group



