County Health Rankings & Roadmaps A Robert Wood Johnson Foundation program

# MAKING THE MOST OF THE 2020 COUNTY HEALTH RANKINGS

Exploring new interactive features, tips to make the most of your snapshot, and guidance to inspire action

countyhealthrankings.org



Support provided by

Robert Wood Johnson Foundation

\_\_\_\_

County Health
Rankings & Roadmaps

Building a Culture of Health County by County





County Health Rankings & Roadmaps is a collaboration between the Robert Wood Johnson Foundation and the University of Wisconsin Population Health Institute.

countyhealthrankings.org

A Robert Wood Johnson Foundation program

## YOUR PRESENTERS AND FACILITATOR



**Courtney Blomme**Analytics Lead



Raquel Luz Bournhonesque Action Learning Coach



**Keith Gennuso** Research Team Director



**Aliana Havrilla**Action Learning Coach



**Anne Roubal**Population Health Analyst

3



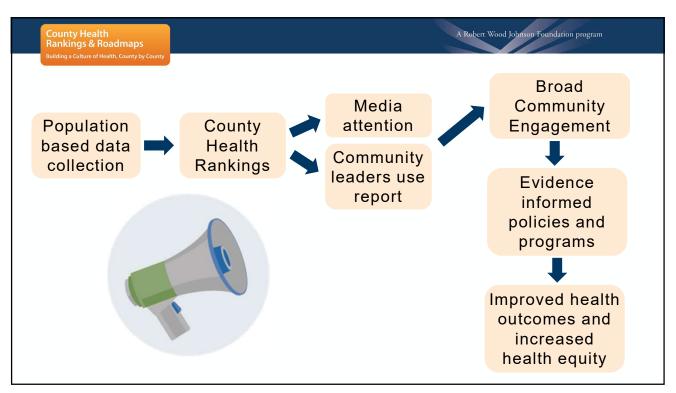
A Robert Wood Johnson Foundation program

# JOIN US FOR MORE QUESTIONS AND DISCUSSION

- ▶ When: Immediately following the webinar
- What: Interactive learning experience, opportunity to share ideas and ask questions
- ► **How:** Videoconference and/or phone via Zoom
- ► **Why:** Deepen the webinar learning, allow further exploration



5





**DATA** 

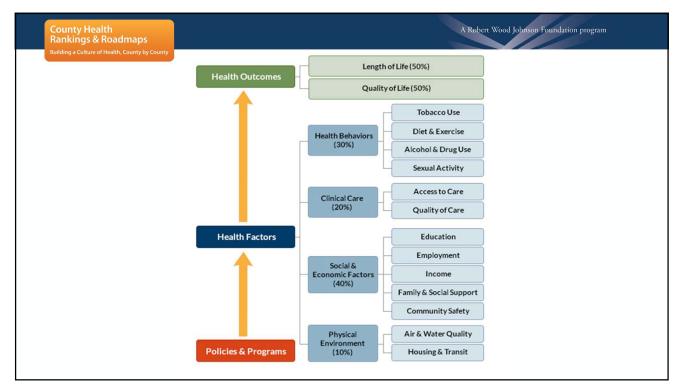
Using data to reveal the factors that influence health

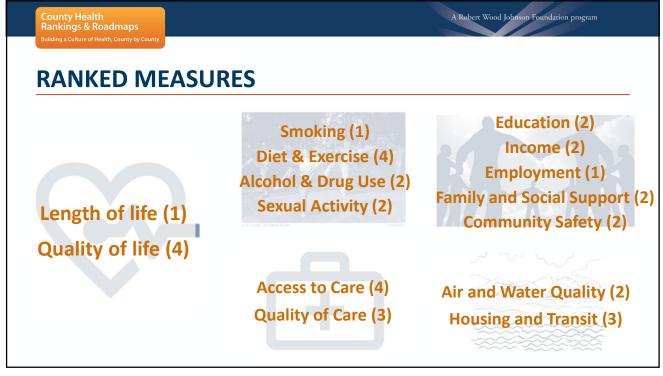
7



## MAKING THE MOST OF YOUR RANKINGS DATA

- What goes into the Rankings?
- What's new in the 2020 Rankings?
  - Reports
  - Data interactives
  - Additional measures
  - Website enhancements





A Robert Wood Johnson Foundation program

#### **MAJOR DATA SOURCES**

- Behavioral Risk Factor Surveillance System (BRFSS)
- American Community Survey, 5-year estimates
- Comprehensive Housing Affordability Strategy (CHAS) data
- County Business Patterns
- CMS, National Provider Identification (NPI)
- CMS, Mapping Medicare Disparities Tool
- Easy Access to State and County Juvenile Court Cases (EZACO)
- EJSCREEN
- Fatality Analysis Reporting System (FARS)
- Uniform Crime Reporting
- Area Health Resource File

- Map the Meal Gap
- Business Analyst, Delorme map data, ESRI and US Census Tigerline Files
- National Center for Health Statistics (NCHS)
- National Center for HIV/AIDS, Viral Hepatitis, STD, and TB Prevention
- Safe Drinking Water Information System
- Stanford Education Data Archive (SEDA)
- Small Area Health Insurance Estimates
- Small Area Income and Poverty Estimates
- Food Environment Atlas
- ▶ U.S. Diabetes Surveillance System
- U.S. Department of Education (EDFacts)





A Robert Wood Johnson Foundation program

10th Anniversary!

WHAT'S A

WHAT'S NEW IN THE 2020 RANKINGS

13

County Health
Rankings & Roadmaps
Building a Culture of Health, County by County

A Robert Wood Johnson Foundation program

## **KEY FINDINGS REPORT**



- Highlights trends in health over the past ten years
- ► In depth look at some key health indicators
- Continued focus on Social and Economic Factors & Health Equity



A Robert Wood Johnson Foundation program

## **THE 2020 STATE REPORTS**

15

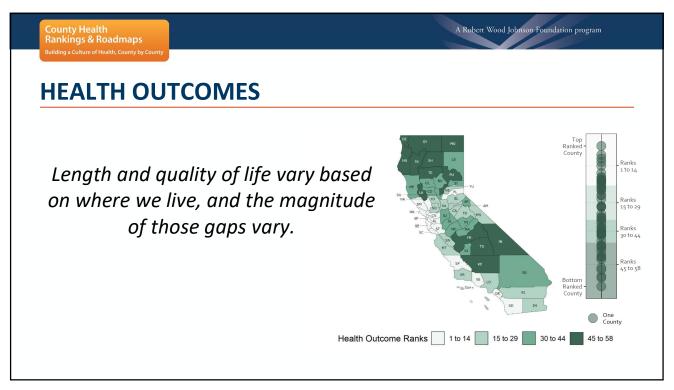
County Health
Rankings & Roadmaps
Building a Culture of Health. County by County

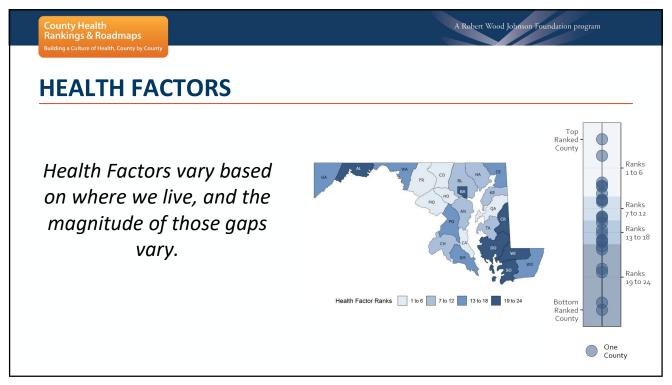
#### A Robert Wood Johnson Foundation program

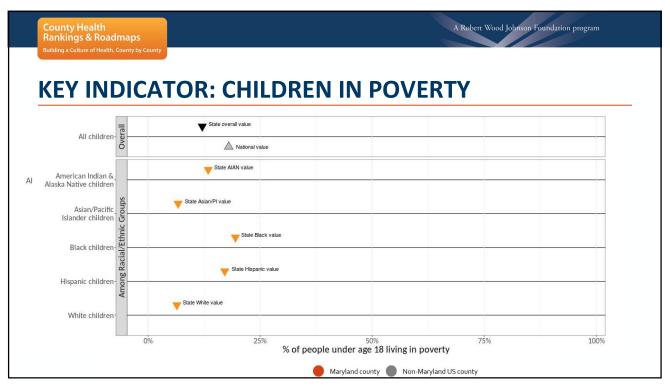
## **STATE REPORT HIGHLIGHTS**

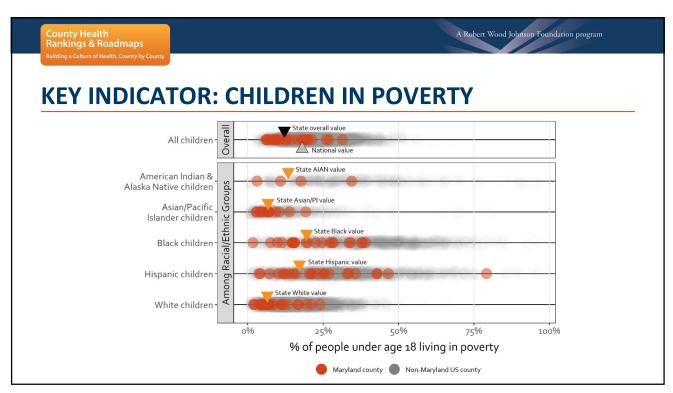
- Differences in health outcomes and health factors within states
- Differences in health factors among racial and ethnic groups
- CHRR resources that can help you take action













A Robert Wood Johnson Foundation program

#### **ADDITIONAL MEASURES ON NEW INTERACTIVE**

- Opportunity gaps by race AND by place BOTH need to be addressed when working to improve community health.
  - Life Expectancy
  - Low Birthweight
  - Children in Poverty
  - Median Household Income

21

County Health Rankings & Roadmaps Building a Culture of Health, County by County A Robert Wood Johnson Foundation program

## **NEW ADDITIONAL MEASURES**

- Suicides
- Reading Scores
- Math Scores
- Juvenile Arrests
- ► Traffic Volume



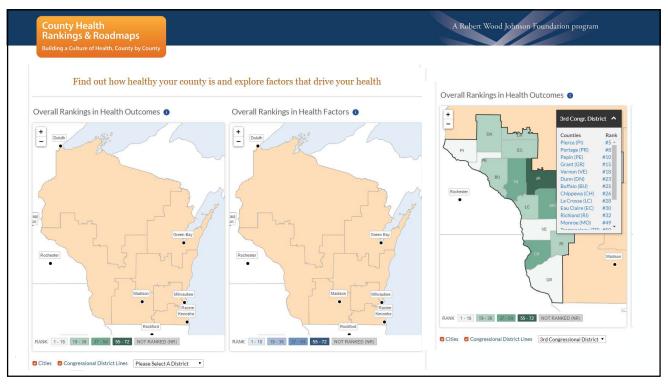
A Robert Wood Johnson Foundation program

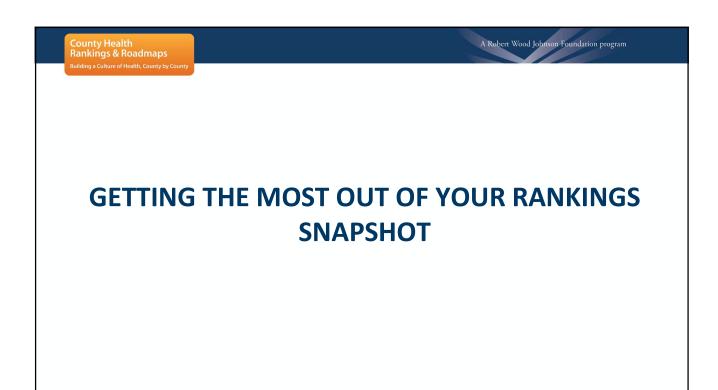
#### **NEW DATA DISAGGREGATED FOR RACIAL AND ETHNIC GROUPS**

- Additional measures:
  - Injury deaths
  - Firearm Fatalities
  - Drug overdose deaths
  - Suicides
  - Motor vehicle deaths
  - Homicides
- Confidence intervals around estimates

- New Data Disaggregated by Race and Ethnicity:
  - Asian
  - American Indian & Alaska Native

Premature death	<b>8</b> ,900	8,700-9,100	5,500 6,4
		Value	Error Margin
Years of Potential Life Lost	Rate	8,900	8700-9,100
White		7,100	6900-7,400
Black		14,700	14100-15,200
Hispanic		5,600	5200-6,100
Asian		4,900	4100-5,700
American Indian & Alaska	a Native	9,400	7100-12,300







A Robert Wood Johnson Foundation program

# WHICH SNAPSHOT FEATURES WILL YOU USE THIS YEAR?

- ► Trend graphs
- Causes of death
- Disaggregated Data
- Additional measures
- Spanish translation
- Areas to explore/Areas of strength
- Compare Counties

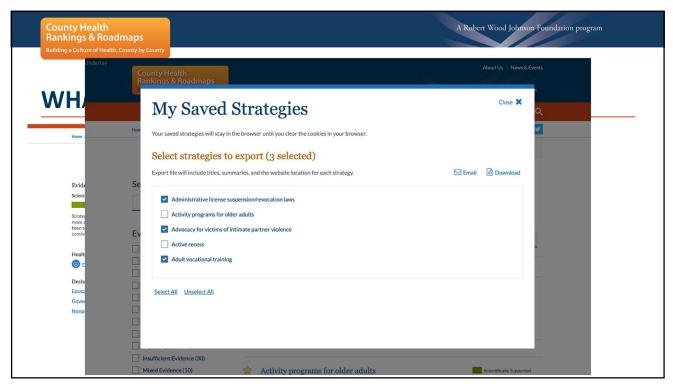


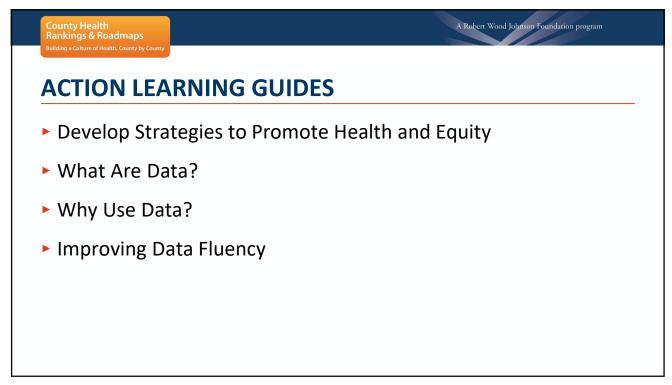
27

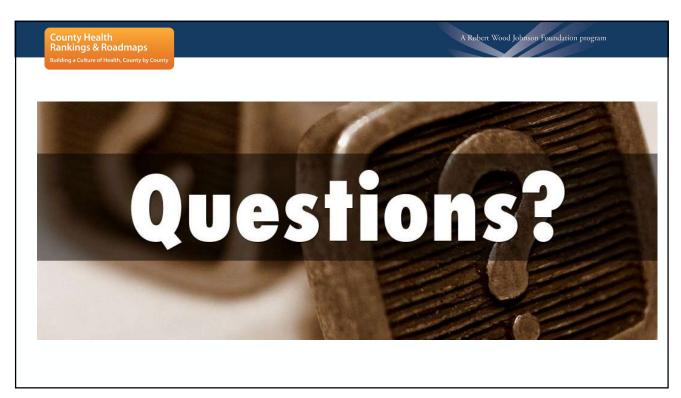














A Robert Wood Johnson Foundation program

## **COUNTY HEALTH RANKINGS: A CALL TO ACTION**

- Use the media to get your story out
- Connect with new or existing partners
- Engage the community in conversation



35



A Robert Wood Johnson Foundation program

#### **STEP 2: SET YOUR PURPOSE**

- ▶ What is your call to action?
- ► Do you want to:
  - -Share knowledge
  - Encourage action
  - -Celebrate



37

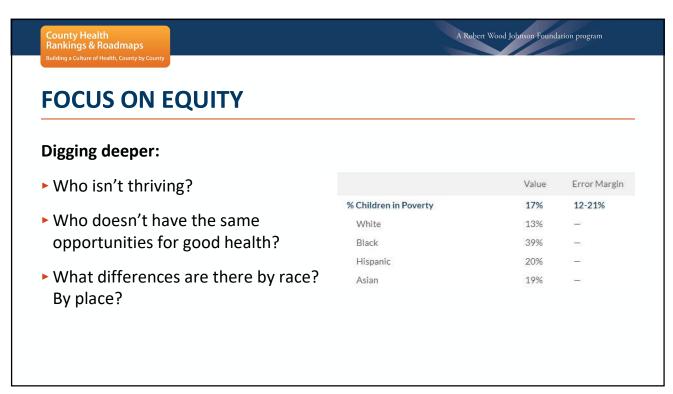
County Health
Rankings & Roadmaps

A Robert Wood Johnson Foundation program

# **STEP 3: DEVELOP YOUR MESSAGE**

- ▶ Tell the story you want to tell
- ► Focus on action and assets
- ► Include a call to action
- Rally the community
- Highlight solutions







A Robert Wood Johnson Foundation program

#### **STEP 4: DELIVER YOUR MESSAGE**

- ► Host a Community Meeting
- Meeting presentations
- ► Legislative events
- ▶ One-on-one conversations



41

County Health
Rankings & Roadmaps
Building a Culture of Health, County by County

A Robert Wood Johnson Foundation program

# 4 STEPS TO USE THE RANKINGS AS A CALL TO ACTION

- 1. Identify Your Audience
- 2. Set Your Purpose
- 3. Develop Your Message
- 4. Deliver Your Message















#### WE WANT TO HEAR FROM YOU!

Click the link to answer a few questions about today's webinar

45



