County Health Rankings & Roadmaps Building a Culture of Health, County by County

January 28, 2020

Support provided by

Robert Wood Johnson Foundation

University of Wisconsin Population Health Institute

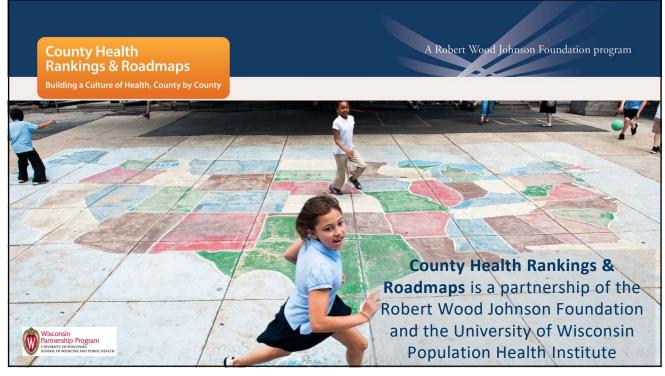
OL OF MEDICINE AND PUBLIC HEALTH

A Robert Wood Johnson Foundation program

Why the Census Matters to Health Equity

A County Health Rankings & Roadmaps Webinar

countyhealthrankings.org



County Health Rankings & Roadmaps

YOUR FACILITATORS & GUEST



Ericka Burroughs-Girardi

Action Learning Coach Deltona, Florida



Joe Hinton

Action Learning Coach Chicago, IL



A Robert Wood Johnson Foundation program

Michael Wilson

Director of Communications Lehigh Valley Community Foundation

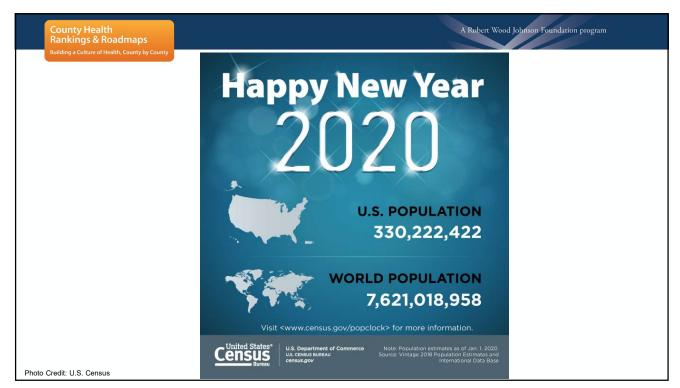


Improve Health Outcomes



A Robert Wood Johnson Foundation program

WHY WE DO WHAT WE DO Increase Health Equity



County Health Rankings & Roadmaps

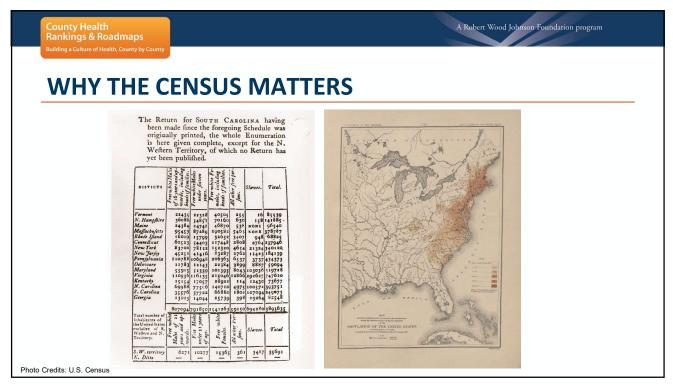
JOIN US FOR MORE DISCUSSION – TODAY!

- When: <u>Immediately</u> following the webinar
- What: Interactive learning experience, opportunity to share ideas and ask questions
- How: Videoconference and/or phone via Zoom
- Why: Deepen the webinar learning, allow further exploration



Webinar Discussion Group

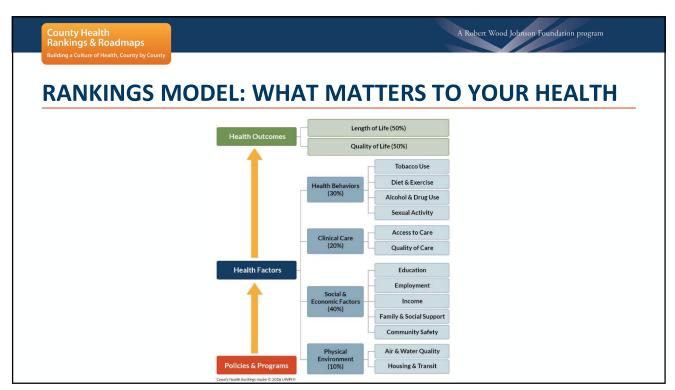


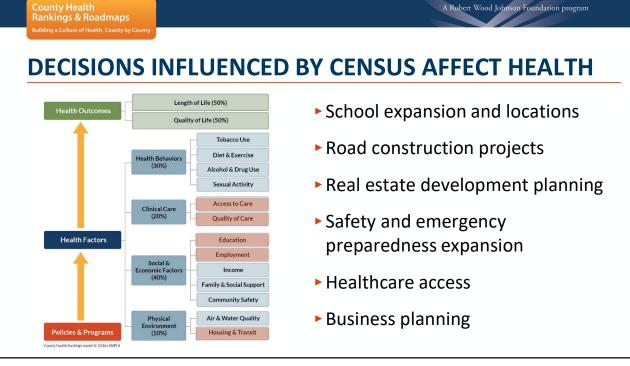




- School expansion and locations
- Road construction projects
- Real estate development planning
- Safety and emergency preparedness expansion
- Healthcare access
- Business planning



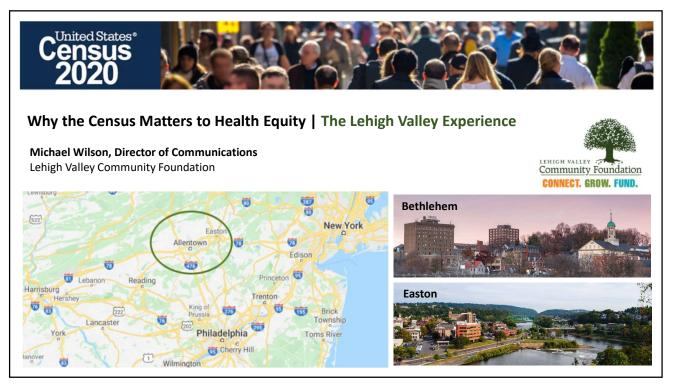




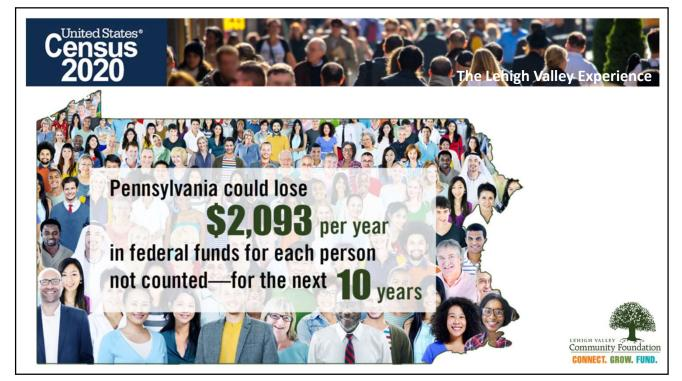


FEDERAL PROGRAMS INFLUENCED BY CENSUS COUNTS

- Supplemental Nutrition Assistance Program (SNAP)
- Medicaid
- Medicare (Part B)
- Highway Planning
- Section 8 Housing vouchers
- National School Lunch program



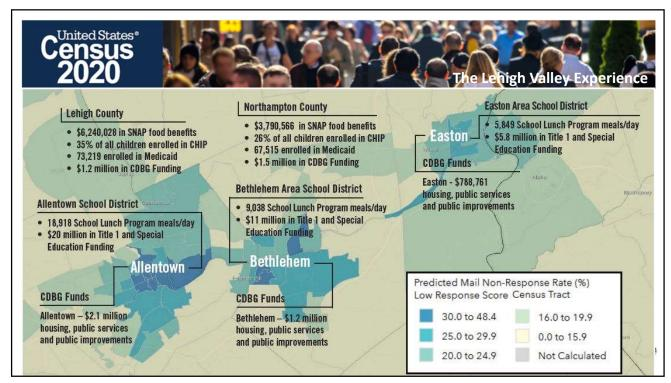
Why did the Community Foundation get involved in promoting the census?



Census 2020 The Lehigh Valley-Experience

What's at stake in the Lehigh Valley | Examples

Federal Program	Lehigh Valley	
SNAP	\$10,030,594	
СНІР	35% of all children enrolled in Lehigh County; 26% of all children enrolled in Northampton County	
MEDICAID	140,734 people enrolled (18% of residents)	
BREAKFAST & SCHOOL LUNCH PROGRAMS	33,805 meals per day in ASD, BASD, EASD	
CDBG FUNDING	\$6,788,761	LEHIGH VALLEY Community Foundation







Promote and Drive Action

Events (Engage Partners)

United States®

- Health Equity Summit
- LVCF Board of Associates

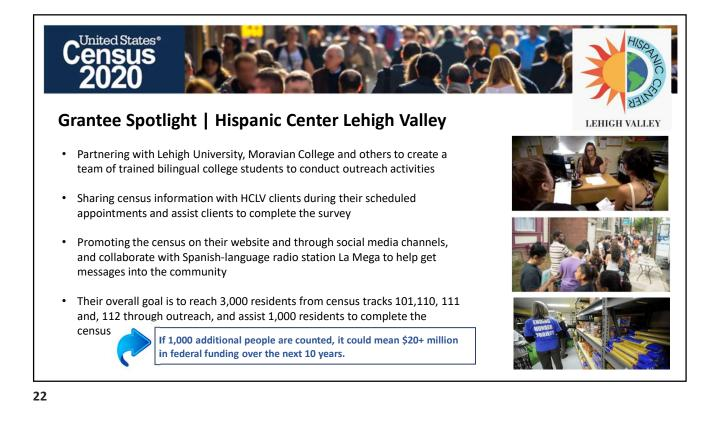
Awareness Campaign

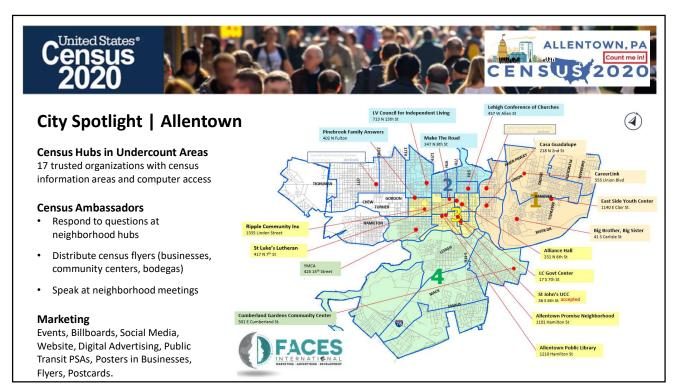
- PSAs, Paid Ads
- Signage
- Social Media

Media Coverage













HIGHLIGHTED GUIDANCE: PARTNER CENTER

Partner Center

County Health Rankings & Roadmaps

Provides guidance around:

- Why different groups might care about creating healthy communities,
- What they can do, and
- How to engage them.



A Robert Wood Johnson Foundation program

Photo by Antenna on Unsplash





WE WANT TO HEAR FROM YOU!

Click the link to answer a few questions about today's webinar

27

County Health Rankings & Roadmaps Building a Culture of Health, County by County

JOIN US FOR MORE DISCUSSION - TODAY!

- When: <u>Immediately</u> following the webinar
- What: Interactive learning experience, opportunity to share ideas and ask questions
- How: Videoconference and/or phone via Zoom
- Why: Deepen the webinar learning, allow further exploration



Webinar Discussion Group

