Building a Culture of Health, County by County

2014 Rankings Nebraska





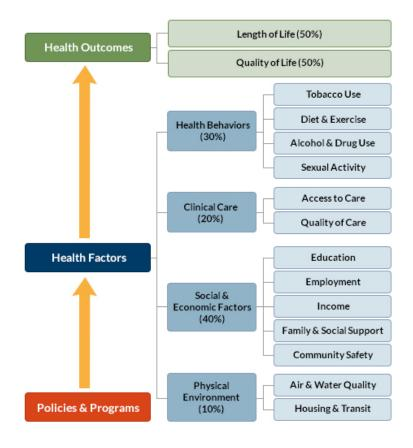


INTRODUCTION

The County Health Rankings & Roadmaps program helps communities identify and implement solutions that make it easier for people to be healthy in their schools, workplaces, and neighborhoods. Ranking the health of nearly every county in the nation, the County Health Rankings illustrate what we know when it comes to what is making people sick or healthy. The Roadmaps show what we can do to create healthier places to live, learn, work, and play. The Robert Wood Johnson Foundation (RWJF) collaborates with the University of Wisconsin Population Health Institute (UWPHI) to bring this program to cities, counties, and states across the nation.

WHAT ARE THE COUNTY **HEALTH RANKINGS?**

The County Health Rankings measure the health of nearly every county in the nation. Published online at countyhealthrankings.org, the Rankings help counties understand what influences how healthy residents are and how long they will live. The Rankings look at a variety of measures that affect health, such as high school graduation rates, access to healthy foods, rates of smoking, obesity, and teen births. Based on data available for each county, the Rankings are unique in their ability to measure the overall health of each county in all 50 states. They have been used to garner support for local health improvement initiatives among government agencies, healthcare providers, community organizations, business leaders, policy makers, and the public.



HOW ARE PEOPLE USING THE RANKINGS?

- Highlighting community success
- Identifying root causes of poor health
- Supporting policy change
- Engaging communities in health improvement

For more information, visit countyhealthrankings.org

WHAT ARE THE ROADMAPS TO HEALTH?

The Roadmaps to Health help communities bring people together to look at the many factors that influence health, select strategies that work, and make changes that will have a lasting impact. The *Roadmaps* focus on helping communities determine what they can do and what they can learn from others.

What You Can Do

The Roadmaps to Health Action Center provides step-by-step guides, tools, and webinars to help groups working to improve the health of their communities. Community Coaches also provide customized consultation to local communities that have demonstrated a willingness to address factors that we know influence health, such as education, income, and community safety.

The Action Center also features What Works for Health - a searchable database of evidence-informed policies and programs that can improve health.

Learning From Others

Honoring the efforts of communities working at the forefront of health improvement, the Robert Wood

Actions Assess Needs 8 Educati

Johnson Foundation annually awards the RWJF Culture of Health Prize to outstanding communities that are working toward better health. The Prize recognizes communities with strong and diverse partnerships that are coming together with a shared vision and commitment to address multiple factors that affect health and make lasting changes that create a culture of health for all. Visit countyhealthrankings.org or rwjf.org/prize to learn about the work of past prize winners.

At countyhealthrankings.org, we also feature stories from communities across the nation who have used data from the County Health Rankings or have engaged in strategies to improve health. For example, you can learn from the successes and challenges of the 30 Roadmaps to Health Community Grantees. These grantees are working to create positive policy or systems changes that address social and economic factors that influence how healthy people are and how long they live, such as education and community safety. You might also want to contact your local affiliate of United Way Worldwide, the National Business Coalition on Health, or the National Association of Counties - their national parent organizations have partnered with us to raise awareness and stimulate action to improve health in their local members' communities.

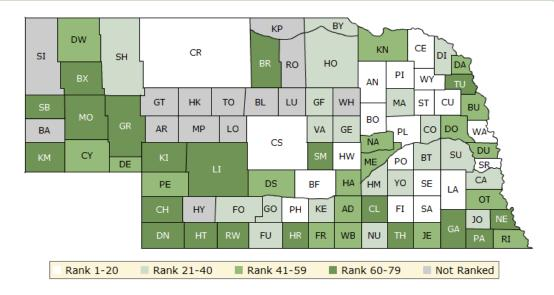
How can you get involved?

In communities large and small, people from all walks of life are taking ownership and action to improve health. Visit countyhealthrankings.org to get ideas and guidance on how you can take action in your community. Working with others, you can improve the health of your community.

The green map below shows the distribution of Nebraska's health outcomes, based on an equal weighting of length and quality of life.

Lighter colors indicate better performance in the respective summary rankings. Detailed information on the underlying measures is available on our web

HEALTH OUTCOMES RANKS

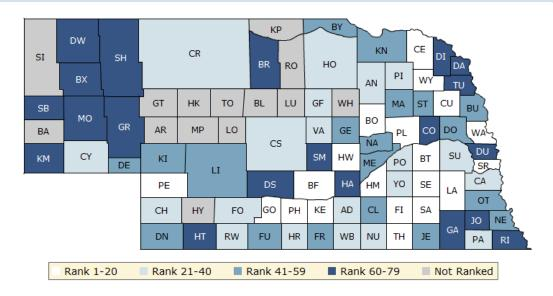


| County | Rank | County | Rank | County | Rank | County | Rank |
|-----------|------|-----------|------|-----------|------|--------------|------|
| Adams | 48 | Deuel | 46 | Johnson | 40 | Red Willow | 61 |
| Antelope | 7 | Dixon | 33 | Kearney | 21 | Richardson | 57 |
| Arthur | NR | Dodge | 47 | Keith | 78 | Rock | NR |
| Banner | NR | Douglas | 56 | Keya Paha | NR | Saline | 12 |
| Blaine | NR | Dundy | 63 | Kimball | 79 | Sarpy | 13 |
| Boone | 6 | Fillmore | 4 | Knox | 55 | Saunders | 36 |
| Box Butte | 64 | Franklin | 49 | Lancaster | 20 | Scotts Bluff | 70 |
| Boyd | 34 | Frontier | 32 | Lincoln | 68 | Seward | 16 |
| Brown | 62 | Furnas | 22 | Logan | NR | Sheridan | 29 |
| Buffalo | 14 | Gage | 72 | Loup | NR | Sherman | 73 |
| Burt | 41 | Garden | 76 | Madison | 31 | Sioux | NR |
| Butler | 26 | Garfield | 35 | McPherson | NR | Stanton | 17 |
| Cass | 38 | Gosper | 27 | Merrick | 51 | Thayer | 74 |
| Cedar | 2 | Grant | NR | Morrill | 69 | Thomas | NR |
| Chase | 67 | Greeley | 28 | Nance | 58 | Thurston | 77 |
| Cherry | 10 | Hall | 45 | Nemaha | 66 | Valley | 39 |
| Cheyenne | 52 | Hamilton | 30 | Nuckolls | 25 | Washington | 8 |
| Clay | 60 | Harlan | 65 | Otoe | 43 | Wayne | 3 |
| Colfax | 23 | Hayes | NR | Pawnee | 71 | Webster | 53 |
| Cuming | 9 | Hitchcock | 75 | Perkins | 44 | Wheeler | NR |
| Custer | 19 | Holt | 37 | Phelps | 15 | York | 24 |
| Dakota | 54 | Hooker | NR | Pierce | 5 | | |
| Dawes | 42 | Howard | 18 | Platte | 11 | | |
| Dawson | 50 | Jefferson | 59 | Polk | 1 | | |

The blue map displays Nebraska's summary ranks for health factors, based on weighted scores for health behaviors, clinical care, social and economic factors, and the physical environment.

Lighter colors indicate better performance in the respective summary rankings. Detailed information on the underlying measures is available on our web site

HEALTH FACTORS RANKS



| County | Rank | County | Rank | County | Rank | County | Rank |
|-----------|------|-----------|------|-----------|------|--------------|------|
| Adams | 31 | Deuel | 49 | Johnson | 68 | Red Willow | 35 |
| Antelope | 28 | Dixon | 61 | Kearney | 8 | Richardson | 75 |
| Arthur | NR | Dodge | 59 | Keith | 52 | Rock | NR |
| Banner | NR | Douglas | 62 | Keya Paha | NR | Saline | 19 |
| Blaine | NR | Dundy | 50 | Kimball | 74 | Sarpy | 9 |
| Boone | 3 | Fillmore | 11 | Knox | 45 | Saunders | 21 |
| Box Butte | 77 | Franklin | 55 | Lancaster | 16 | Scotts Bluff | 73 |
| Boyd | 53 | Frontier | 27 | Lincoln | 46 | Seward | 1 |
| Brown | 67 | Furnas | 58 | Logan | NR | Sheridan | 63 |
| Buffalo | 14 | Gage | 64 | Loup | NR | Sherman | 60 |
| Burt | 56 | Garden | 66 | Madison | 41 | Sioux | NR |
| Butler | 20 | Garfield | 22 | McPherson | NR | Stanton | 54 |
| Cass | 24 | Gosper | 13 | Merrick | 47 | Thayer | 10 |
| Cedar | 12 | Grant | NR | Morrill | 70 | Thomas | NR |
| Chase | 40 | Greeley | 51 | Nance | 48 | Thurston | 79 |
| Cherry | 32 | Hall | 69 | Nemaha | 44 | Valley | 25 |
| Cheyenne | 34 | Hamilton | 2 | Nuckolls | 39 | Washington | 5 |
| Clay | 42 | Harlan | 37 | Otoe | 43 | Wayne | 6 |
| Colfax | 71 | Hayes | NR | Pawnee | 33 | Webster | 36 |
| Cuming | 15 | Hitchcock | 72 | Perkins | 4 | Wheeler | NR |
| Custer | 38 | Holt | 26 | Phelps | 7 | York | 23 |
| Dakota | 78 | Hooker | NR | Pierce | 29 | | |
| Dawes | 65 | Howard | 18 | Platte | 17 | | |
| Dawson | 76 | Jefferson | 57 | Polk | 30 | | |

Summary Health Outcomes & Health Factors Rankings

Counties receive two ranks:

- Health Outcomes
- Health Factors

Each of these ranks represents a weighted summary of a number of measures.

Health outcomes represent how healthy a county is while health factors represent what influences the health of the county.

| Rank | Health Outcomes | Rank | Health Factors |
|------|-----------------|------|----------------|
| 1 | Polk | 1 | Seward |
| 2 | Cedar | 2 | Hamilton |
| 3 | Wayne | 3 | Boone |
| 4 | Fillmore | 4 | Perkins |
| 5 | Pierce | 5 | Washington |
| 6 | Boone | 6 | Wayne |
| 7 | Antelope | 7 | Phelps |
| 8 | Washington | 8 | Kearney |
| 9 | Cuming | 9 | Sarpy |
| 10 | Cherry | 10 | Thayer |
| 11 | Platte | 11 | Fillmore |
| 12 | Saline | 12 | Cedar |
| 13 | Sarpy | 13 | Gosper |
| 14 | Buffalo | 14 | Buffalo |
| 15 | Phelps | 15 | Cuming |
| 16 | Seward | 16 | Lancaster |
| 17 | Stanton | 17 | Platte |
| 18 | Howard | 18 | Howard |
| 19 | Custer | 19 | Saline |
| 20 | Lancaster | 20 | Butler |
| 21 | Kearney | 21 | Saunders |
| 22 | Furnas | 22 | Garfield |
| 23 | Colfax | 23 | York |
| 24 | York | 24 | Cass |
| 25 | Nuckolls | 25 | Valley |
| 26 | Butler | 26 | Holt |
| 27 | Gosper | 27 | Frontier |
| 28 | Greeley | 28 | Antelope |
| 29 | Sheridan | 29 | Pierce |
| 30 | Hamilton | 30 | Polk |
| 31 | Madison | 31 | Adams |
| 32 | Frontier | 32 | Cherry |
| 33 | Dixon | 33 | Pawnee |
| 34 | Boyd | 34 | Cheyenne |
| 35 | Garfield | 35 | Red Willow |
| 36 | Saunders | 36 | Webster |
| 37 | Holt | 37 | Harlan |
| 38 | Cass | 38 | Custer |
| 39 | Valley | 39 | Nuckolls |
| 40 | Johnson | 40 | Chase |

| 41 Burt 41 Madison 42 Dawes 42 Clay 43 Otoe 43 Otoe 44 Perkins 44 Nemaha 45 Hall 45 Knox 46 Deuel 46 Lincoln 47 Dodge 47 Merrick 48 Adams 48 Nance 49 Franklin 49 Deuel 50 Dawson 50 Dundy 51 Merrick 51 Greeley 52 Cheyenne 52 Keith 53 Webster 53 Boyd 54 Dakota 54 Stanton 55 Krox 55 Franklin 56 Douglas 56 Burt 57 Richardson 57 Jefferson 58 Furnas 59 Dodge 60 Clay 60 Sherman | Rank | Health Outcomes | Rank | Health Factors |
|------------------------------------------------------------------------------------------------------------------------------------------------------------------------------------------------------------------------------------------------------------------------------------------------------------------------------------------------------------------------------------------------------------------------------------------------------------------------------------------------------------------------------------------------------------------------------------------------------------------------------------------------------------------------------------------------------------------------------------------------------------------------------------------------------------------------------------------------------------------------------------------------------------------------------------------------------------------------------------------------------------------------------------------------------------------------------------------------------------------------------------------------|------|-----------------|------|----------------|
| 43 Otoe 43 Otoe 44 Perkins 44 Nemaha 45 Hall 45 Knox 46 Deuel 46 Lincoln 47 Dodge 47 Merrick 48 Adams 48 Nance 49 Franklin 49 Deuel 50 Dawson 50 Dundy 51 Merrick 51 Greeley 52 Cheyenne 52 Keith 53 Webster 53 Boyd 54 Dakota 54 Stanton 55 Knox 55 Franklin 56 Douglas 56 Burt 57 Richardson 57 Jefferson 58 Furnas 59 Jefferson 59 Jefferson 59 Dodge 60 Clay 60 Sherman 61 Red Willow 61 Dixon | 41 | Burt | 41 | Madison |
| 44 Perkins 44 Nemaha 45 Hall 45 Knox 46 Deuel 46 Lincoln 47 Dodge 47 Merrick 48 Adams 48 Nance 49 Franklin 49 Deuel 50 Dawson 50 Dundy 51 Merrick 51 Greeley 52 Cheyenne 52 Keith 52 Cheyenne 52 Keith 53 Webster 53 Boyd 54 Dakota 54 Stanton 55 Knox 55 Franklin 56 Douglas 56 Burt 57 Richardson 57 Jefferson 59 Jefferson 59 Dodge 60 Clay 60 Sherman 61 Red Willow 61 Dixon 62 Brouglas Sheridan < | 42 | Dawes | 42 | Clay |
| 45 Hall 45 Knox 46 Deuel 46 Lincoln 47 Dodge 47 Merrick 48 Adams 48 Nance 49 Franklin 49 Deuel 50 Dawson 50 Dundy 51 Merrick 51 Greeley 52 Cheyenne 52 Keith 53 Webster 53 Boyd 54 Dakota 54 Stanton 55 Knox 55 Franklin 56 Douglas 56 Burt 57 Richardson 57 Jefferson 58 Nance 58 Furnas 59 Jefferson 59 Dodge 60 Clay 60 Sherman 61 Red Willow 61 Dixon 62 Brouglas 63 Sheridan 63 Dundy 63 Sheridan | 43 | Otoe | 43 | Otoe |
| 46 Deuel 46 Lincoln 47 Dodge 47 Merrick 48 Adams 48 Nance 49 Franklin 49 Deuel 50 Dawson 50 Dundy 51 Merrick 51 Greeley 52 Cheyenne 52 Keith 53 Webster 53 Boyd 54 Dakota 54 Stanton 55 Knox 55 Franklin 56 Douglas 56 Burt 57 Richardson 57 Jefferson 58 Furnas 59 Dodge 60 Clay 60 Sherman 61 Red Willow 61 Dixon 62 Brouglas 58 Furnas 59 Jefferson 59 Dodge 60 Clay 60 Sherman 61 Red Willow 61 Dixon <td>44</td> <td>Perkins</td> <td>44</td> <td>Nemaha</td> | 44 | Perkins | 44 | Nemaha |
| 47 Dodge 47 Merrick 48 Adams 48 Nance 49 Franklin 49 Deuel 50 Dawson 50 Dundy 51 Merrick 51 Greeley 52 Cheyenne 52 Keith 53 Webster 53 Boyd 54 Dakota 54 Stanton 55 Knox 55 Franklin 56 Douglas 56 Burt 57 Richardson 57 Jefferson 58 Burt 58 Furnas 59 Jefferson 59 Dodge 60 Clay 60 Sherman 61 Red Willow 61 Dixon 62 Brouglas 58 Furnas 63 Dundy 63 Sheridan 64 Box Butte 64 Gage 65 Harlan 65 Dawes | 45 | Hall | 45 | Knox |
| 48 Adams 48 Nance 49 Franklin 49 Deuel 50 Dawson 50 Dundy 51 Merrick 51 Greeley 52 Cheyenne 52 Keith 53 Boyd Sant 54 Dakota 54 Stanton 55 Knox 55 Franklin 56 Burt 56 Burt 57 Referson 55 Braklin 58 Furnas 57 Jefferson 59 Jefferson 59 Dodge 60 Clay 60 Sherman 61 Red Willow 61 Dixon 62 Bouglas Sheridan 63 <td< td=""><td>46</td><td>Deuel</td><td>46</td><td>Lincoln</td></td<> | 46 | Deuel | 46 | Lincoln |
| 49 Franklin 49 Deuel 50 Dawson 50 Dundy 51 Merrick 51 Greeley 52 Cheyenne 52 Keith 53 Webster 53 Boyd 54 Dakota 54 Stanton 54 Dakota 54 Stanton 55 Knox 55 Franklin 56 Douglas 56 Burt 57 Richardson 57 Jefferson 58 Furnas 59 Dodge 60 Clay 60 Sherman 61 Red Willow 61 Dixon 62 Brown 62 Douglas 63 Dundy 63 Sheridan 64 Box Butte 64 Gage 65 Harlan 65 Dawes 66 Nemaha 66 Garden 67 Chase 67 Brown | 47 | Dodge | 47 | Merrick |
| 50 Dawson 50 Dundy 51 Merrick 51 Greeley 52 Cheyenne 52 Keith 53 Webster 53 Boyd 54 Dakota 54 Stanton 54 Dakota 55 Franklin 55 Keith 55 Franklin 56 Burt 56 Burt 57 Jefferson 59 Dodge 60 Clay 60 Sherman 61 Red Willow 61 Dixon 62 Browl 62 Douglas 63 Dundy 63 Sheridan 64 Box Butte 64 Gage | 48 | Adams | 48 | Nance |
| 51 Merrick 51 Greeley 52 Cheyenne 52 Keith 53 Webster 53 Boyd 54 Dakota 54 Stanton 55 Knox 55 Franklin 56 Douglas 56 Burt 57 Richardson 57 Jefferson 58 Nance 58 Furnas 59 Jefferson 59 Dodge 60 Clay 60 Sherman 61 Red Willow 61 Dixon 62 Brown 62 Douglas 63 Dundy 63 Sheridan 64 Box Butte 64 Gage 65 Harlan 65 Dawes 66 Nemaha 66 Garden 67 Chase 67 Brown 68 Lincoln 68 Johnson 69 Morrill 69 Hall | 49 | Franklin | 49 | Deuel |
| 52 Cheyenne 52 Keith 53 Webster 53 Boyd 54 Dakota 54 Stanton 55 Knox 55 Franklin 56 Douglas 56 Burt 57 Richardson 57 Jefferson 58 Nance 58 Furnas 59 Jefferson 59 Dodge 60 Clay 60 Sherman 61 Red Willow 61 Dixon 62 Brown 62 Douglas 63 Dundy 63 Sheridan 64 Baye 64 Gage 65 Harlan 65 Dawes 66 Nemaha 66 Garden 67 Chase 67 Brown 68 Lincoln 68 Johnson 69 Morrill 69 Hall 70 Scotts Bluff 70 Morrill | 50 | Dawson | 50 | Dundy |
| 53 Webster 53 Boyd 54 Dakota 54 Stanton 55 Knox 55 Franklin 56 Douglas 56 Burt 57 Richardson 57 Jefferson 58 Nance 58 Furnas 59 Jefferson 59 Dodge 60 Clay 60 Sherman 61 Red Willow 61 Dixon 62 Brown 62 Douglas 63 Dundy 63 Sheridan 64 Box Butte 64 Gage 65 Harlan 65 Dawes 66 Nemaha 66 Garden 67 Chase 67 Brown 68 Lincoln 68 Johnson 69 Morrill 69 Hall 70 Scotts Bluff 70 Morrill 71 Pawnee 71 Colfax < | 51 | Merrick | 51 | Greeley |
| 54 Dakota 54 Stanton 55 Knox 55 Franklin 56 Douglas 56 Burt 57 Richardson 57 Jefferson 58 Nance 58 Furnas 59 Jefferson 59 Dodge 60 Clay 60 Sherman 61 Red Willow 61 Dixon 62 Brown 62 Douglas 63 Dundy 63 Sheridan 64 Box Butte 64 Gage 65 Harlan 65 Dawes 66 Nemaha 66 Garden 67 Chase 67 Brown 68 Lincoln 68 Johnson 69 Morrill 69 Hall 70 Scotts Bluff 70 Morrill 71 Pawnee 71 Colfax 72 Gage 72 Hitchcock | 52 | Cheyenne | 52 | Keith |
| 55 Knox 55 Franklin 56 Douglas 56 Burt 57 Richardson 57 Jefferson 58 Nance 58 Furnas 59 Jefferson 59 Dodge 60 Clay 60 Sherman 61 Red Willow 61 Dixon 62 Brown 62 Douglas 63 Dundy 63 Sheridan 64 Box Butte 64 Gage 65 Harlan 65 Dawes 66 Nemaha 66 Garden 67 Chase 67 Brown 68 Lincoln 68 Johnson 69 Morrill 69 Hall 70 Scotts Bluff 70 Morrill 71 Pawnee 71 Colfax 72 Gage 72 Hitchcock 73 Sherman 73 Scotts Bluff <td>53</td> <td>Webster</td> <td>53</td> <td>Boyd</td> | 53 | Webster | 53 | Boyd |
| 56 Douglas 56 Burt 57 Richardson 57 Jefferson 58 Nance 58 Furnas 59 Jefferson 59 Dodge 60 Clay 60 Sherman 61 Red Willow 61 Dixon 62 Brown 62 Douglas 63 Dundy 63 Sheridan 64 Box Butte 64 Gage 65 Harlan 65 Dawes 66 Nemaha 66 Garden 67 Chase 67 Brown 68 Lincoln 68 Johnson 69 Morrill 69 Hall 70 Scotts Bluff 70 Morrill 71 Pawnee 71 Colfax 72 Gage 72 Hitchcock 73 Sherman 73 Scotts Bluff 74 Thayer 74 Kimball </td <td>54</td> <td>Dakota</td> <td>54</td> <td>Stanton</td> | 54 | Dakota | 54 | Stanton |
| 57 Richardson 57 Jefferson 58 Nance 58 Furnas 59 Jefferson 59 Dodge 60 Clay 60 Sherman 61 Red Willow 61 Dixon 61 Red Willow 61 Dixon 62 Bouglas 62 Douglas 63 Dundy 63 Sheridan 64 Box Butte 64 Gage 65 Harlan 65 Dawes 66 Nemaha 66 Garden 67 Brown 68 Lincoln 68 Johnson 69 Morrill 69 Hall Hall 70 Morrill 71 Colfax 71 Pawnee 71 Colfax 72 Hitchcock 73 Scotts Bluff 74 Kimball 74 Thayer 74 Kimball 75 Richardson 76 Garden 76 | 55 | Knox | 55 | Franklin |
| 58 Nance 58 Furnas 59 Jefferson 59 Dodge 60 Clay 60 Sherman 61 Red Willow 61 Dixon 62 Brown 62 Douglas 63 Dundy 63 Sheridan 64 Box Butte 64 Gage 65 Harlan 65 Dawes 66 Nemaha 66 Garden 67 Chase 67 Brown 68 Lincoln 68 Johnson 69 Morrill 69 Hall 70 Scotts Bluff 70 Morrill 71 Pawnee 71 Colfax 72 Gage 72 Hitchcock 73 Scotts Bluff 74 Kimball 74 Thayer 74 Kimball 75 Hitchcock 75 Richardson 76 Garden 76 Dawson< | 56 | Douglas | 56 | Burt |
| 59 Jefferson 59 Dodge 60 Clay 60 Sherman 61 Red Willow 61 Dixon 62 Brown 62 Douglas 63 Dundy 63 Sheridan 64 Box Butte 64 Gage 65 Harlan 65 Dawes 66 Nemaha 66 Garden 67 Chase 67 Brown 68 Lincoln 68 Johnson 69 Morrill 69 Hall 70 Scotts Bluff 70 Morrill 71 Pawnee 71 Colfax 72 Gage 72 Hitchcock 73 Scotts Bluff 74 Kimball 74 Thayer 74 Kimball 75 Richardson 76 Garden 76 Dawson 77 Thurston 77 Box Butte 78 Keit | 57 | Richardson | 57 | Jefferson |
| 60 Clay 60 Sherman 61 Red Willow 61 Dixon 62 Brown 62 Douglas 63 Dundy 63 Sheridan 64 Box Butte 64 Gage 65 Harlan 65 Dawes 66 Nemaha 66 Garden 67 Chase 67 Brown 68 Lincoln 68 Johnson 69 Morrill 69 Hall 70 Scotts Bluff 70 Morrill 71 Pawnee 71 Colfax 72 Gage 72 Hitchcock 73 Sherman 73 Scotts Bluff 74 Thayer 74 Kimball 75 Hitchcock 75 Richardson 76 Garden 76 Dawson 77 Thurston 77 Box Butte 78 Keith 78 Dako | 58 | Nance | 58 | Furnas |
| 61 Red Willow 61 Dixon 62 Brown 62 Douglas 63 Dundy 63 Sheridan 64 Box Butte 64 Gage 65 Harlan 65 Dawes 66 Nemaha 66 Garden 67 Chase 67 Brown 68 Lincoln 68 Johnson 69 Morrill 69 Hall 70 Scotts Bluff 70 Morrill 71 Pawnee 71 Colfax 72 Gage 72 Hitchcock 73 Sherman 73 Scotts Bluff 74 Thayer 74 Kimball 75 Hitchcock 75 Richardson 76 Garden 76 Dawson 77 Thurston 77 Box Butte 78 Keith 78 Dakota | 59 | Jefferson | 59 | Dodge |
| 62 Brown 62 Douglas 63 Dundy 63 Sheridan 64 Box Butte 64 Gage 65 Harlan 65 Dawes 66 Nemaha 66 Garden 67 Chase 67 Brown 68 Lincoln 68 Johnson 69 Morrill 69 Hall 70 Scotts Bluff 70 Morrill 71 Pawnee 71 Colfax 72 Gage 72 Hitchcock 73 Scotts Bluff 74 Kimball 74 Thayer 74 Kimball 75 Hitchcock 75 Richardson 76 Garden 76 Dawson 77 Thurston 77 Box Butte 78 Keith 78 Dakota | 60 | Clay | 60 | Sherman |
| 63 Dundy 63 Sheridan 64 Box Butte 64 Gage 65 Harlan 65 Dawes 66 Nemaha 66 Garden 67 Chase 67 Brown 68 Lincoln 68 Johnson 69 Morrill 69 Hall 70 Scotts Bluff 70 Morrill 71 Pawnee 71 Colfax 72 Gage 72 Hitchcock 73 Sherman 73 Scotts Bluff 74 Thayer 74 Kimball 75 Hitchcock 75 Richardson 76 Garden 76 Dawson 77 Thurston 77 Box Butte 78 Keith 78 Dakota | 61 | Red Willow | 61 | Dixon |
| 64 Box Butte 64 Gage 65 Harlan 65 Dawes 66 Nemaha 66 Garden 67 Chase 67 Brown 68 Lincoln 68 Johnson 69 Morrill 69 Hall 70 Scotts Bluff 70 Morrill 71 Pawnee 71 Colfax 72 Gage 72 Hitchcock 73 Sherman 73 Scotts Bluff 74 Thayer 74 Kimball 75 Hitchcock 75 Richardson 76 Garden 76 Dawson 77 Thurston 77 Box Butte 78 Keith 78 Dakota | 62 | Brown | 62 | Douglas |
| 65 Harlan 65 Dawes 66 Nemaha 66 Garden 67 Chase 67 Brown 68 Lincoln 68 Johnson 69 Morrill 69 Hall 70 Scotts Bluff 70 Morrill 71 Pawnee 71 Colfax 72 Gage 72 Hitchcock 73 Sherman 73 Scotts Bluff 74 Thayer 74 Kimball 75 Hitchcock 75 Richardson 76 Garden 76 Dawson 77 Thurston 77 Box Butte 78 Keith 78 Dakota | 63 | Dundy | 63 | Sheridan |
| 66 Nemaha 66 Garden 67 Chase 67 Brown 68 Lincoln 68 Johnson 69 Morrill 69 Hall 70 Scotts Bluff 70 Morrill 71 Pawnee 71 Colfax 72 Gage 72 Hitchcock 73 Sherman 73 Scotts Bluff 74 Thayer 74 Kimball 75 Hitchcock 75 Richardson 76 Garden 76 Dawson 77 Thurston 77 Box Butte 78 Keith 78 Dakota | 64 | Box Butte | 64 | Gage |
| 67 Chase 67 Brown 68 Lincoln 68 Johnson 69 Morrill 69 Hall 70 Scotts Bluff 70 Morrill 71 Pawnee 71 Colfax 72 Gage 72 Hitchcock 73 Scotts Bluff 74 Kimball 74 Thayer 74 Kimball 75 Hitchcock 75 Richardson 76 Garden 76 Dawson 77 Thurston 77 Box Butte 78 Keith 78 Dakota | 65 | Harlan | 65 | Dawes |
| 68 Lincoln 68 Johnson 69 Morrill 69 Hall 70 Scotts Bluff 70 Morrill 71 Pawnee 71 Colfax 72 Gage 72 Hitchcock 73 Scotts Bluff 74 Thayer 74 Kimball 75 Hitchcock 75 Richardson 76 Garden 76 Dawson 77 Thurston 77 Box Butte 78 Keith 78 Dakota | 66 | Nemaha | 66 | Garden |
| 69 Morrill 69 Hall 70 Scotts Bluff 70 Morrill 71 Pawnee 71 Colfax 72 Gage 72 Hitchcock 73 Scotts Bluff 74 Thayer 74 Kimball 75 Hitchcock 75 Richardson 76 Garden 76 Dawson 77 Thurston 77 Box Butte 78 Keith 78 Dakota | 67 | Chase | 67 | Brown |
| 70 Scotts Bluff 70 Morrill 71 Pawnee 71 Colfax 72 Gage 72 Hitchcock 73 Sherman 73 Scotts Bluff 74 Thayer 74 Kimball 75 Hitchcock 75 Richardson 76 Garden 76 Dawson 77 Thurston 77 Box Butte 78 Keith 78 Dakota | 68 | Lincoln | 68 | Johnson |
| 71 Pawnee 71 Colfax 72 Gage 72 Hitchcock 73 Sherman 73 Scotts Bluff 74 Thayer 74 Kimball 75 Hitchcock 75 Richardson 76 Garden 76 Dawson 77 Thurston 77 Box Butte 78 Keith 78 Dakota | 69 | Morrill | 69 | Hall |
| 72Gage72Hitchcock73Sherman73Scotts Bluff74Thayer74Kimball75Hitchcock75Richardson76Garden76Dawson77Thurston77Box Butte78Keith78Dakota | 70 | Scotts Bluff | 70 | Morrill |
| 73 Sherman 73 Scotts Bluff 74 Thayer 74 Kimball 75 Hitchcock 75 Richardson 76 Garden 76 Dawson 77 Thurston 77 Box Butte 78 Keith 78 Dakota | 71 | Pawnee | 71 | Colfax |
| 74 Thayer 74 Kimball 75 Hitchcock 75 Richardson 76 Garden 76 Dawson 77 Thurston 77 Box Butte 78 Keith 78 Dakota | 72 | Gage | 72 | Hitchcock |
| 75Hitchcock75Richardson76Garden76Dawson77Thurston77Box Butte78Keith78Dakota | 73 | Sherman | 73 | Scotts Bluff |
| 76Garden76Dawson77Thurston77Box Butte78Keith78Dakota | 74 | Thayer | 74 | Kimball |
| 77 Thurston 77 Box Butte 78 Keith 78 Dakota | 75 | Hitchcock | 75 | Richardson |
| 78 Keith 78 Dakota | 76 | Garden | 76 | Dawson |
| | 77 | Thurston | 77 | Box Butte |
| 79 Kimball 79 Thurston | 78 | Keith | 78 | Dakota |
| | 79 | Kimball | 79 | Thurston |

Not Ranked: Arthur, Banner, Blaine, Grant, Hayes, Hooker, Keya Paha, Logan, Loup, McPherson, Rock, Sioux, Thomas, Wheeler

2014 County Health Rankings: Measures, Data Sources, and Years of Data

| | Measure | Data Source | Years of Data |
|----------------------|-------------------------------------------------|----------------------------------------------------------------------------------------|---------------|
| HEALTH OUTCOM | MES | | |
| Length of Life | Premature death | National Center for Health Statistics | 2008-2010 |
| Quality of Life | Poor or fair health | Behavioral Risk Factor Surveillance System | 2006-2012 |
| | Poor physical health days | Behavioral Risk Factor Surveillance System | 2006-2012 |
| | Poor mental health days | Behavioral Risk Factor Surveillance System | 2006-2012 |
| | Low birthweight | National Center for Health Statistics | 2005-2011 |
| HEALTH FACTOR | lS . | | |
| HEALTH BEHAVIO | ORS | | |
| Tobacco Use | Adult smoking | Behavioral Risk Factor Surveillance System | 2006-2012 |
| Diet and Exercise | Adult obesity | National Center for Chronic Disease Prevention and Health Promotion | 2010 |
| | Food environment index | USDA Food Environment Atlas, Map the Meal Gap | 2010-2011 |
| | Physical inactivity | National Center for Chronic Disease Prevention and Health Promotion | 2010 |
| | Access to exercise opportunities | OneSource Global Business Browser, Delorme map data, ESRI, & US Census Tigerline Files | 2010 & 2012 |
| Alcohol and | Excessive drinking | Behavioral Risk Factor Surveillance System | 2006-2012 |
| Drug Use | Alcohol-impaired driving deaths | Fatality Analysis Reporting System | 2008-2012 |
| Sexual Activity | Sexually transmitted infections | National Center for HIV/AIDS, Viral Hepatitis, STD, and TB prevention | 2011 |
| | Teen births | National Center for Health Statistics | 2005-2011 |
| CLINICAL CARE | | | |
| Access to Care | Uninsured | Small Area Health Insurance Estimates | 2011 |
| | Primary care physicians | HRSA Area Resource File | 2011 |
| | Dentists | HRSA Area Resource File | 2012 |
| | Mental health providers | CMS, National Provider Identification | 2013 |
| Quality of Care | Preventable hospital stays | Medicare/Dartmouth Institute | 2011 |
| | Diabetic screening | Medicare/Dartmouth Institute | 2011 |
| | Mammography screening | Medicare/Dartmouth Institute | 2011 |
| SOCIAL AND ECC | DNOMIC FACTORS | | |
| Education | High school graduation | data.gov, supplemented with National Center for Education Statistics | 2010-2011 |
| | Some college | American Community Survey | 2008-2012 |
| Employment | Unemployment | Bureau of Labor Statistics | 2012 |
| Income | Children in poverty | Small Area Income and Poverty Estimates | 2012 |
| Family and | Inadequate social support | Behavioral Risk Factor Surveillance System | 2005-2010 |
| Social Support | Children in single-parent households | American Community Survey | 2008-2012 |
| Community | Violent crime | Uniform Crime Reporting - FBI | 2009-2011 |
| Safety | Injury deaths | CDC WONDER | 2006-2010 |
| PHYSICAL ENVIR | | | |
| Air and Water | Air pollution - particulate matter ¹ | CDC WONDER | 2011 |
| Quality | Drinking water violations | Safe Drinking Water Information System | FY 2012-2013 |
| Housing and | Severe housing problems | HUD, Comprehensive Housing Affordability Strategy | 2006-2010 |
| Transit | Driving alone to work | American Community Survey | 2008-2012 |
| | Long commute – driving alone | American Community Survey | 2008-2012 |

¹ Not available for AK and HI.

CREDITS

Report Authors

University of Wisconsin-Madison School of Medicine and Public Health Department of Population Health Sciences Population Health Institute

Bridget Catlin, PhD, MHSA Amanda Jovaag, MS Julie Willems Van Dijk, PhD, RN Patrick Remington, MD, MPH

This publication would not have been possible without the following contributions:

Data

Centers for Disease Control and Prevention: National Center for Health Statistics and Division of Behavioral Surveillance Dartmouth Institute for Health Policy & Clinical Practice

Research Assistance

Jennifer Buechner Hyojun Park, MA Elizabeth Pollock Jennifer Robinson Matthew Rodock, MPH Anne Roubal, MS

Communications and Outreach

Burness Communications Alison Bergum, MPA Matthew Call Kate Konkle, MPH Kitty Jerome, MA Karen Odegaard, MPH Jan O'Neill, MPA

Design

Forum One, Alexandria, VA

Robert Wood Johnson Foundation

Abbey Cofsky, MPH - Senior Program Officer Michelle Larkin, JD, MS, RN – Assistant Vice-President, Program Portfolios Marjorie Paloma, MPH - Senior Policy Advisor James S. Marks, MD, MPH – Senior Vice-President and Director, Program Portfolios Joe Marx - Senior Communications Officer

Suggested citation: University of Wisconsin Population Health Institute. County Health Rankings 2014.



County Health Rankings & Roadmaps

Building a Culture of Health, County by County

countyhealthrankings.org



